Detail Ref.	Detail Title
HH-PF-01	External Masonry Cavity Wall, Partial-Fill - Suspended Beam And Block Floor, Insulation Above Slab
HH-PF-02	External Masonry Cavity Wall, Partial-Fill - Suspended In-Situ Concrete Floor, Insulation Below Slab
HH-PF-03	External Masonry Cavity Wall, Partial-Fill - Concrete Ground Bearing Floor, Insulation Below Slab
HH-PF-04	External Masonry Cavity Wall, Partial-Fill - Independent Lintel
HH-PF-05	External Masonry Cavity Wall, Partial-Fill - Steel Lintel, Perforated Base Plate, (Insulated Soffit)
HH-PF-22	External Masonry Cavity Wall, Partial-Fill - Steel Lintel, Open Back (no continuous base plate)
HH-PF-06	External Masonry Cavity Wall, Partial-Fill - Sill
HH-PF-07	External Masonry Cavity Wall, Partial-Fill - Jamb
HH-PF-08	External Masonry Cavity Wall, Partial-Fill - Intermediate Timber Floor Within A Dwelling
HH-PF-09	External Masonry Cavity Wall, Partial-Fill - Precast Concrete Separating Floor Between Dwellings
HH-PF-10	External Masonry Cavity Wall, Partial-Fill - Pitched Roof, Gable, Insulation At Ceiling Level, Ventilated Loft
HH-PF-11	External Masonry Cavity Wall, Partial-Fill - Pitched Roof, Gable, Insulation At Rafter Level, Unventilated Rafter Void
HH-PF-12	External Masonry Cavity Wall, Partial-Fill - Pitched Roof, Eaves, Insulation At Ceiling Level, Ventilated Loft
HH-PF-13	External Masonry Cavity Wall, Partial-Fill - Pitched Roof, Eaves, Insulation At Rafter Level, Unventilated Rafter Void
HH-PF-23	External Masonry Cavity Wall, Partial-Fill - Pitched Roof, Eaves - Insulation At Rafter Level, Unventilated Rafter Void
HH-PF-14	External Masonry Cavity Wall, Partial-Fill - Normal Corner
HH-PF-15	External Masonry Cavity Wall, Partial-Fill - Inverted Corner
HH-PF-16	External Masonry Cavity Wall, Partial-Fill - Party Wall Between Dwellings
HH-PW-17	Party Wall Masonry, Full Fill - Suspended Beam And Block Floor, Insulation Above Slab
HH-PW-18	Party Wall Masonry, Full Fill - Suspended Concrete Floor, Insulation Below Slab
HH-PW-19	Party Wall Masonry, Full Fill - In-Situ Concrete Ground Bearing Floor, Insulation Below Slab
HH-PW-20	Party Wall Masonry, Full Fill - Roof, Insulation At Ceiling Level, Ventilated Loft
HH-PW-21	Party Wall Masonry, Full Fill - Roof, Insulation At Rafter Level, Unventilated Rafter Void

Α	11/2014	HH-PF-22 & HH-PF-23 ADDED	SJB
REV.	DATE.	DESCRIPTION.	BY.

These details have been produced for guidance only. It is the responsibility of the building designer to ensure that the details shown are compatible with the overall building design and will satisfy the relevant parts of the Building Regulations applicable before they are adopted into the project design.



H+H UK Limited
Technical Services Dept.
Celcon House
Ightham, Sevenoaks
Kent, TN15 9HZ
Tel +44 (0)1732 880580
Fax +444 (0)1732 887013
E-mail tsd@hhcelcon.co.uk

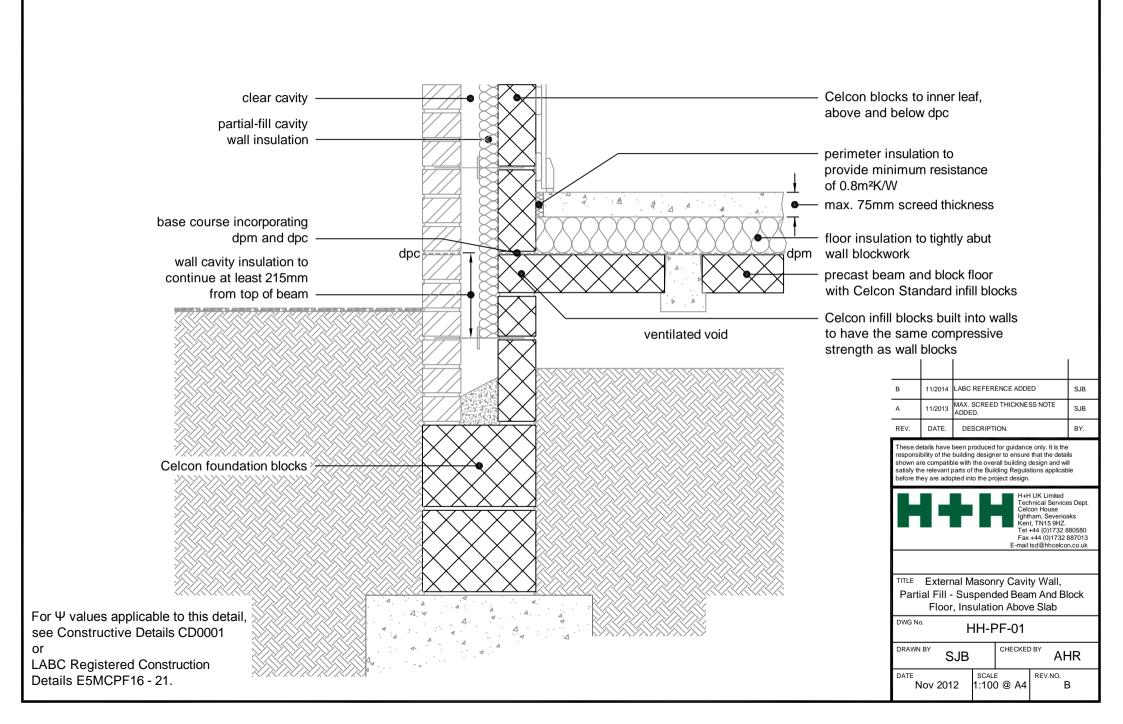
Standard Junction Details (partial Fill)

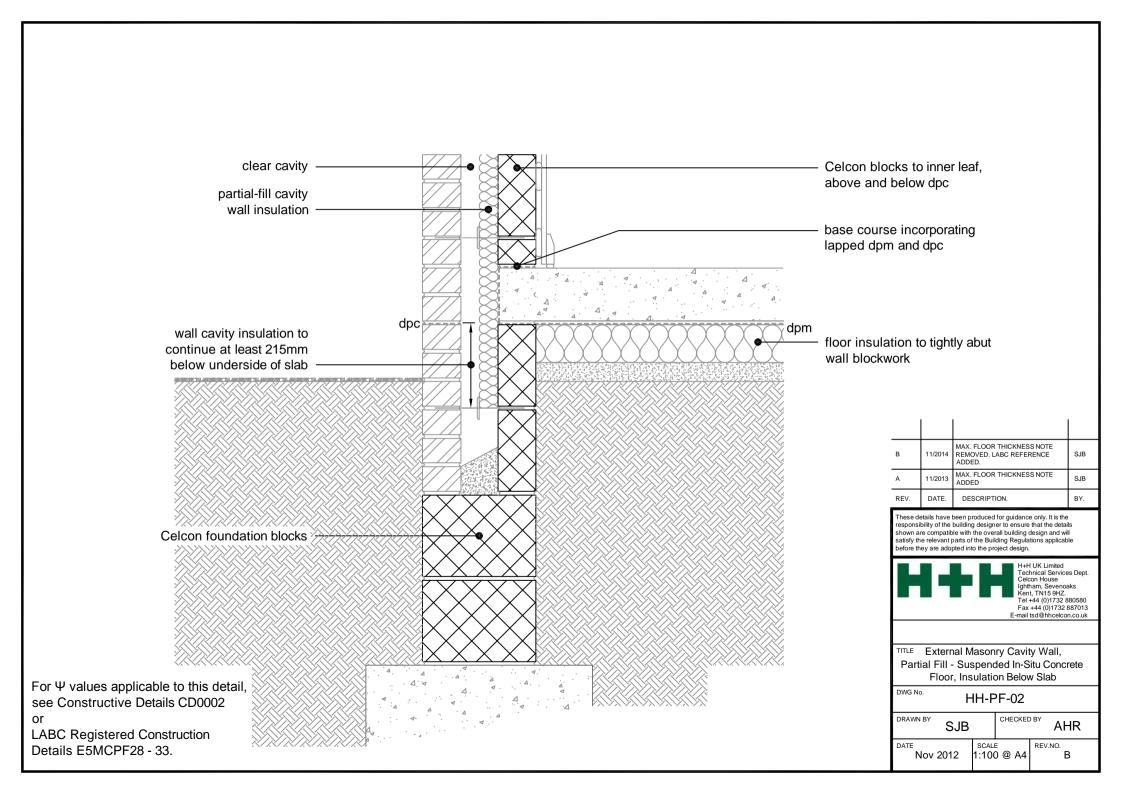
DWG No. INDEX

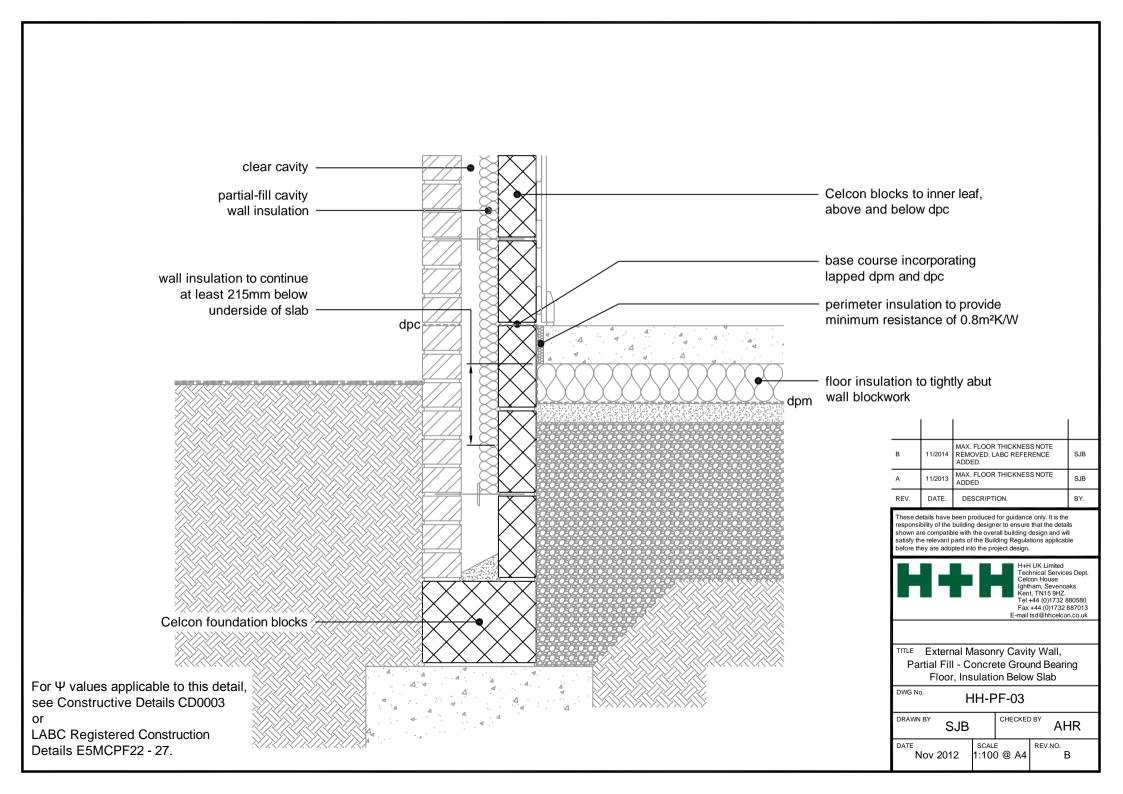
DRAWN BY SJB

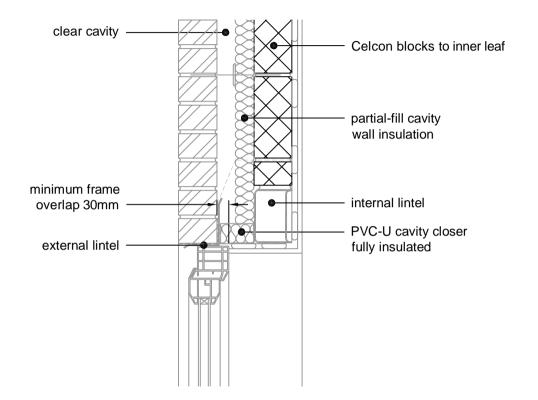
CHECKED BY AHR

DATE Nov 2012 N.T.S.









For  $\Psi$  values applicable to this detail, see Constructive Details CD0004 or LABC Registered Construction Details E2MCPF4 - 6.

Α	11/2014	LABC NOTE ADDED	SJB
REV.	DATE.	DESCRIPTION.	BY.

These details have been produced for guidance only. It is the responsibility of the building designer to ensure that the details shown are compatible with the overall building design and will satisfy the relevant parts of the Building Regulations applicable before they are adopted into the project design.



H+H UK Limited Technical Services Dept. Celcon House Ightham, Sevenoaks Kent, TN15 9HZ. Tel +44 (0)1732 887013 E-mail tsd@hhcelcon.co.uk

TITLE

External Masonry Cavity Wall, Partial Fill - Independent Lintel

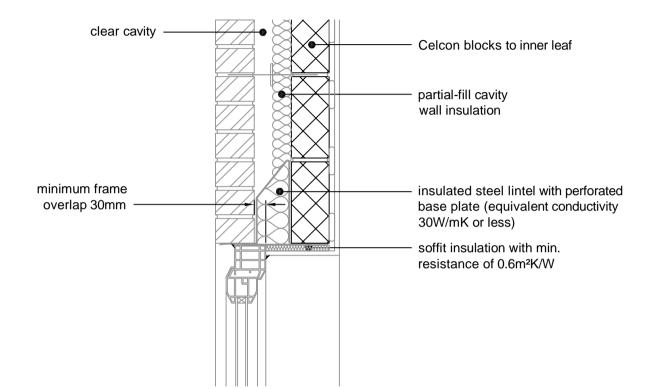
DWG No. HH-PF-04

DRAWN BY SJB

CHECKED BY AHR

Nov 2012

SCALE 1:100 @ A4



For  $\Psi$  values applicable to this detail, see Constructive Details CD0005 or LABC Registered Construction Details E1MCPF4 - 6.

Α	11/2014	MAX. LINTEL HEIGHT NOTE REMOVED. LINTEL BASEPLATE ADDED. LABC REFERENCE ADDED	SJB
REV.	DATE.	DESCRIPTION.	BY.

These details have been produced for guidance only. It is the responsibility of the building designer to ensure that the details shown are compatible with the overall building design and will satisfy the relevant parts of the Building Regulations applicable before they are adopted into the project design.



H+H UK Limited
Technical Services Dept.
Celcon House
Ightham, Sevenoaks
Kent, TN15 9HZ.
Tel +44 (0)1732 880580
Fax +44 (0)1732 887013
E-mail tsd@hhcelcon.co.uk

External Masonry Cavity Wall,
Partial Fill - Steel Lintel, Perforated
Base Plate, (Insulated Soffit)

DWG No. HH-PF-05

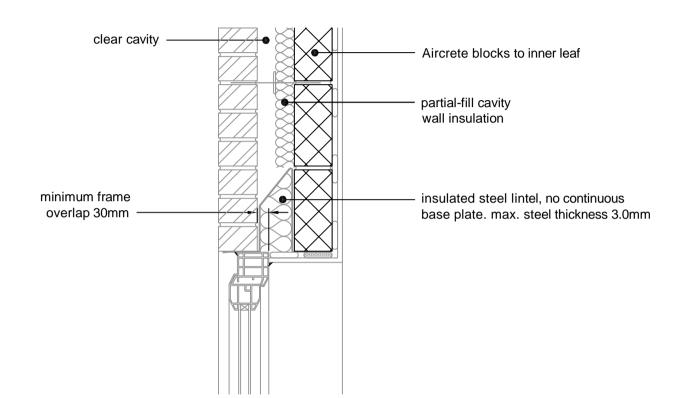
DRAWN BY SJB

CHECKED BY AHR

Nov 2012

SCALE 1:100 @ A4

A4



REV. DATE. DESCRIPTION. BY.

These details have been produced for guidance only. It is the responsibility of the building designer to ensure that the details shown are compatible with the overall building design and will satisfy the relevant parts of the Building Regulations applicable before they are adopted into the project design.



H+H UK Limited Technical Services Dept. Celcon House Ightham, Sevenoaks Kent, TN15 9HZ. Tel +44 (0)1732 880580 Fax +44 (0)1732 887013 E-mail tsd@hhcelcon.co.uk

External Masonry Cavity Wall,
Partial Fill - Steel Lintel, Open back
(no continuous base plate)

DWG No. HH-PF-22

SJB

DRAWN BY

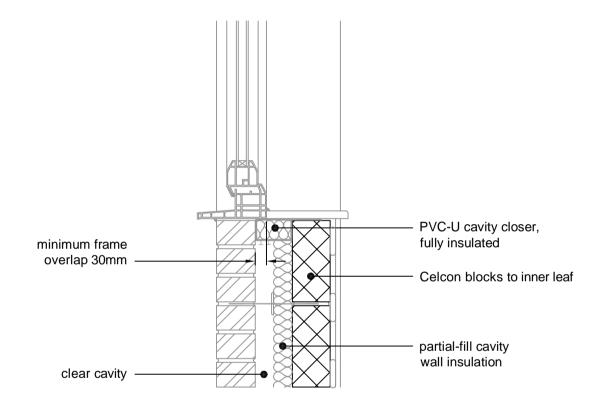
CHECKED BY AHR

DATE Nov 2014

SCALE 1:100 @ A4

4

For  $\Psi$  values applicable to this detail, see LABC Registered Construction Details E2MCPF7 - 9.



For Ψ values applicable to this detail, see Constructive Details CD0006 LABC Registered Construction Details E3MCPF4 - 6.

A         11/2014         LABC NOTE ADDED         SJB           REV.         DATE.         DESCRIPTION.         BY.				
REV. DATE. DESCRIPTION. BY.	Α	11/2014	LABC NOTE ADDED	SJB
	REV.	DATE.	DESCRIPTION.	BY.

These details have been produced for guidance only. It is the responsibility of the building designer to ensure that the details shown are compatible with the overall building design and will satisfy the relevant parts of the Building Regulations applicable before they are adopted into the project design.



H+H UK Limited Technical Services Dept. Celcon House Ightham, Sevenoaks Kent, TN15 9HZ. Tel +44 (0)1732 880580 Fax +44 (0)1732 887013 E-mail tsd@hhcelcon.co.uk

TITLE

External Masonry Cavity Wall, Partial Fill - Sill

DWG No.

HH-PF-06

DRAWN BY

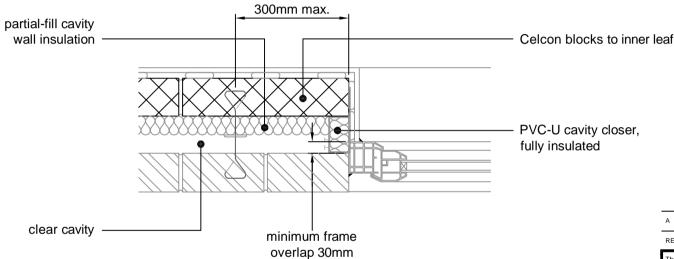
CHECKED BY

DATE

SCALE 1:100 @ A4 Nov 2012

SJB

AHR



 A
 11/2014
 LABC NOTE ADDED
 SJB

 REV.
 DATE.
 DESCRIPTION.
 BY.

These details have been produced for guidance only. It is the responsibility of the building designer to ensure that the details shown are compatible with the overall building design and will satisfy the relevant parts of the Building Regulations applicable before they are adopted into the project design.



SJB

H+H UK Limited Technical Services Dept. Celcon House Ightham, Sevenoaks Kent, TM15 9HZ Tel +44 (0)1732 880580 Fax +44 (0)1732 887013 E-mail tsd@hhcelcon.co.uk

TITLE

External Masonry Cavity Wall, Partial Fill - Jamb

DWG No.

HH-PF-07

DRAWN BY

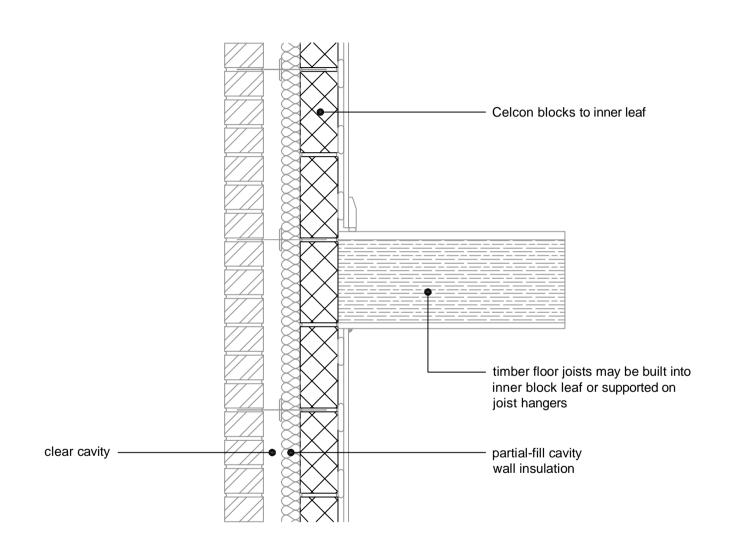
CHECKED BY AHR

Nov 2012

SCALE 1:100 @ A4

14 REV.N

For  $\Psi$  values applicable to this detail, see Constructive Details CD0007 or LABC Registered Construction Details E4MCPF4 - 6.



SJB 11/2014 LABC NOTE ADDED REV. DATE. DESCRIPTION.

These details have been produced for guidance only. It is the responsibility of the building designer to ensure that the details shown are compatible with the overall building design and will satisfy the relevant parts of the Building Regulations applicable before they are adopted into the project design.



SJB

H-H UK Limited Technical Services Dept. Celcon House Ightham, Sevenoaks Kent, TN15 9HZ. Tel +44 (0)1732 887013 E-mail tsd@hhcelcon.co.uk

TITLE External Masonry Cavity Wall, Partial Fill - Intermediate Timber Floor Within A Dwelling

DWG No.

HH-PF-08

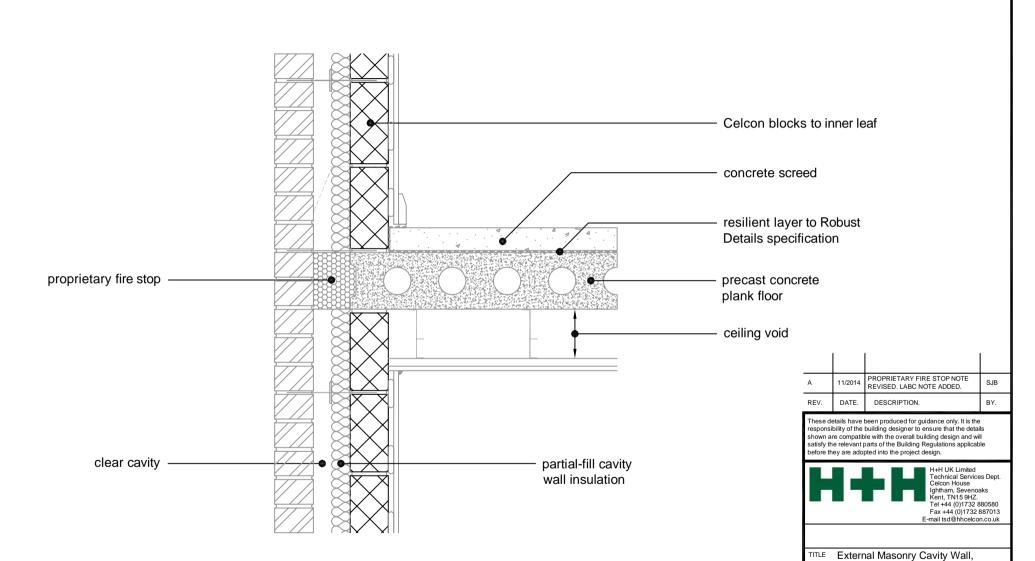
DRAWN BY

CHECKED BY AHR

DATE Nov 2012

SCALE 1:100 @ A4

For  $\Psi$  values applicable to this detail, see Constructive Details CD0008 LABC Registered Construction Details E6MCPF4 - 6.



For  $\Psi$  values applicable to this detail, see Constructive Details CD0009 LABC Registered Construction Details E7MCPF4 - 6.

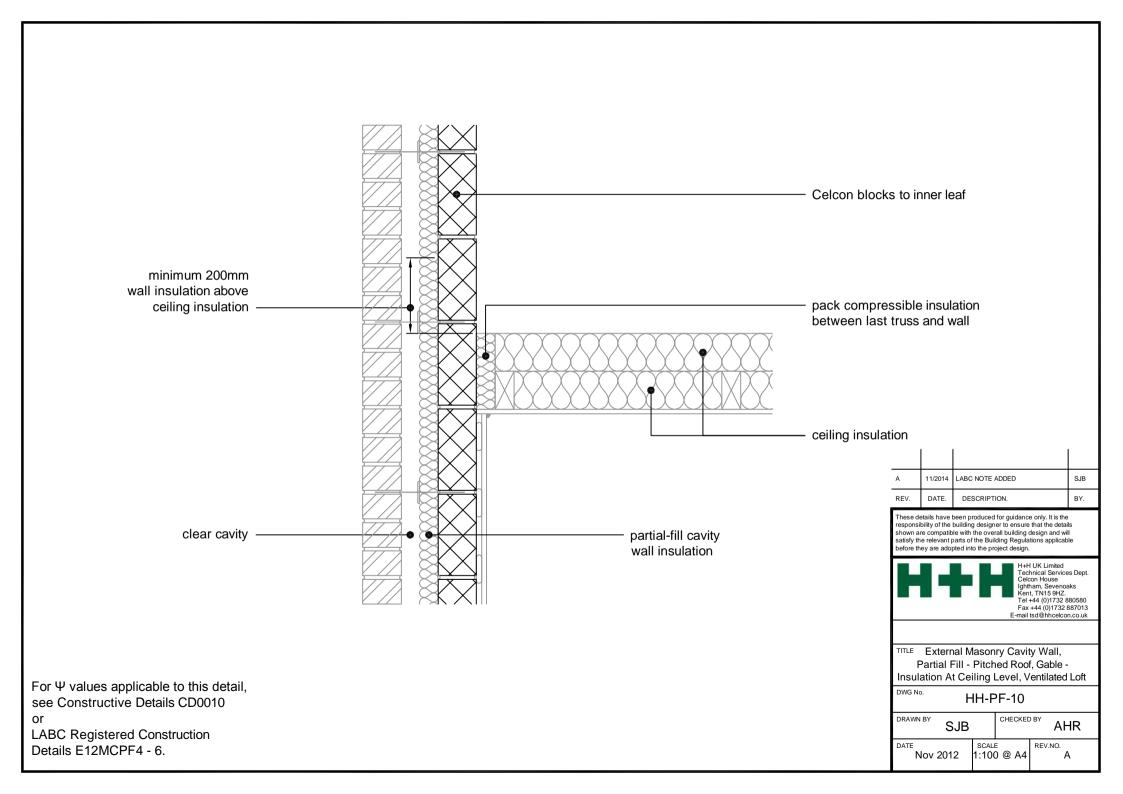
Partial Fill - Precast Concrete Separating Floor Between Dwellings

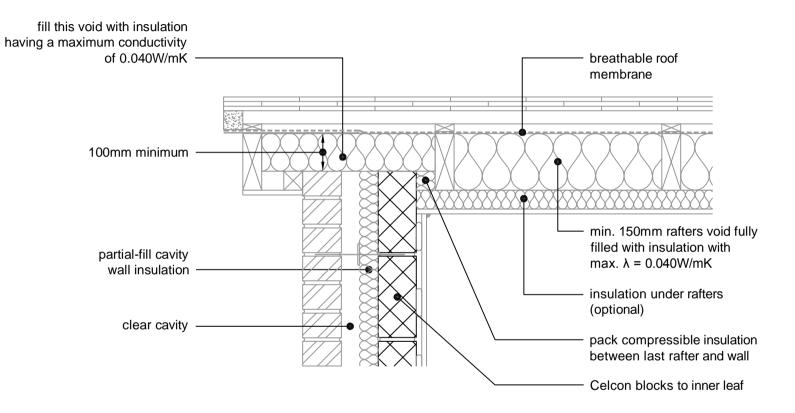
HH-PF-09

DWG No.

DRAWN BY CHECKED BY SJB **AHR** 

SCALE 1:100 @ A4 DATE Nov 2012





For  $\Psi$  values applicable to this detail, see Constructive Details CD0011 or LABC Registered Construction Details E13MCPF4 - 6.

В	11/2014	LABC NOTE ADDED	SJB
Α	11/2013	RAFTERS INSULATION THICKNESS NOTE ADDED	SJB
REV.	DATE.	DESCRIPTION.	BY.

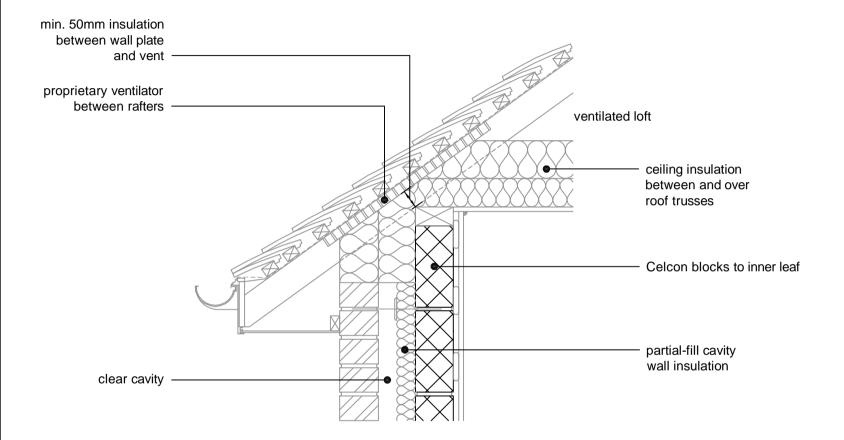
These details have been produced for guidance only. It is the shown solid properties that the details shown are compatible with the overall building design and will satisfy the relevant parts of the Building Regulations applicable before they are adopted into the project design.



H+H UK Limited Technical Services Dept. Celcon House Ightham, Sevenoaks Kent, TN15 9HZ. Tel +44 (0)1732 880580 Fax +44 (0)1732 887013 E-mail tsd@hhcelcon.co.uk

Partial Fill - Pitched Roof, Gable - Insulation
At Rafter Level, Unventilated Rafter Void

DWG No.	HH-PF-11				
DRAWN BY	SJB		CHECKED	BY	AHF
DATE Nov	2012	SCALI		REV	.NO.



For  $\Psi$  values applicable to this detail, see Constructive Details CD0012 or LABC Registered Construction Details E10MCPF4 - 6.

В	11/2014	LABC NOTE ADDED	SJB
А	11/2013	WALL PLATE INSULATION COVER NOTE MOVED	SJB
REV.	DATE.	DESCRIPTION.	BY.

These details have been produced for guidance only. It is the responsibility of the building designer to ensure that the details shown are compatible with the overall building design and will satisfy the relevant parts of the Building Regulations applicable before they are adopted into the project design.



H+H UK Limited
Technical Services Dept.
Celcon House
Ightham, Sevenoaks
Kent, TN15 9HZ.
Tel +44 (0)1732 880580
Fax +44 (0)1732 887013
E-mail tsd@hhcelcon.co.uk

TITLE External Masonry Cavity Wall,
Partial Fill - Pitched Roof, Eaves - Insulation
At Ceiling Level, Ventilated Loft

DWG No. HH-PF-12

DRAWN BY SJB

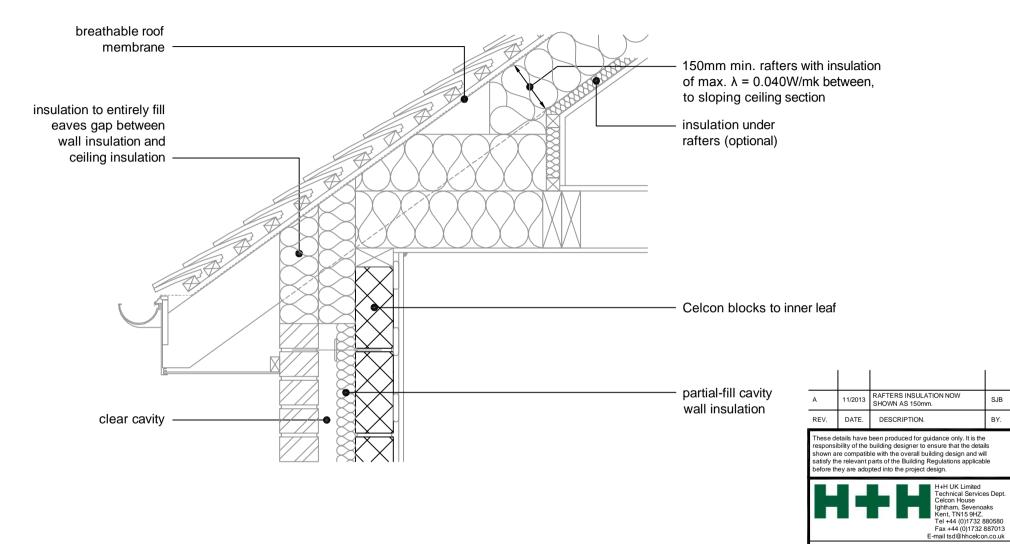
DATE

CHECKED BY

AHR

SCALE Nov 2012 1:100 @ A4

44



For  $\Psi$  values applicable to this detail, see Constructive Details CD0013.

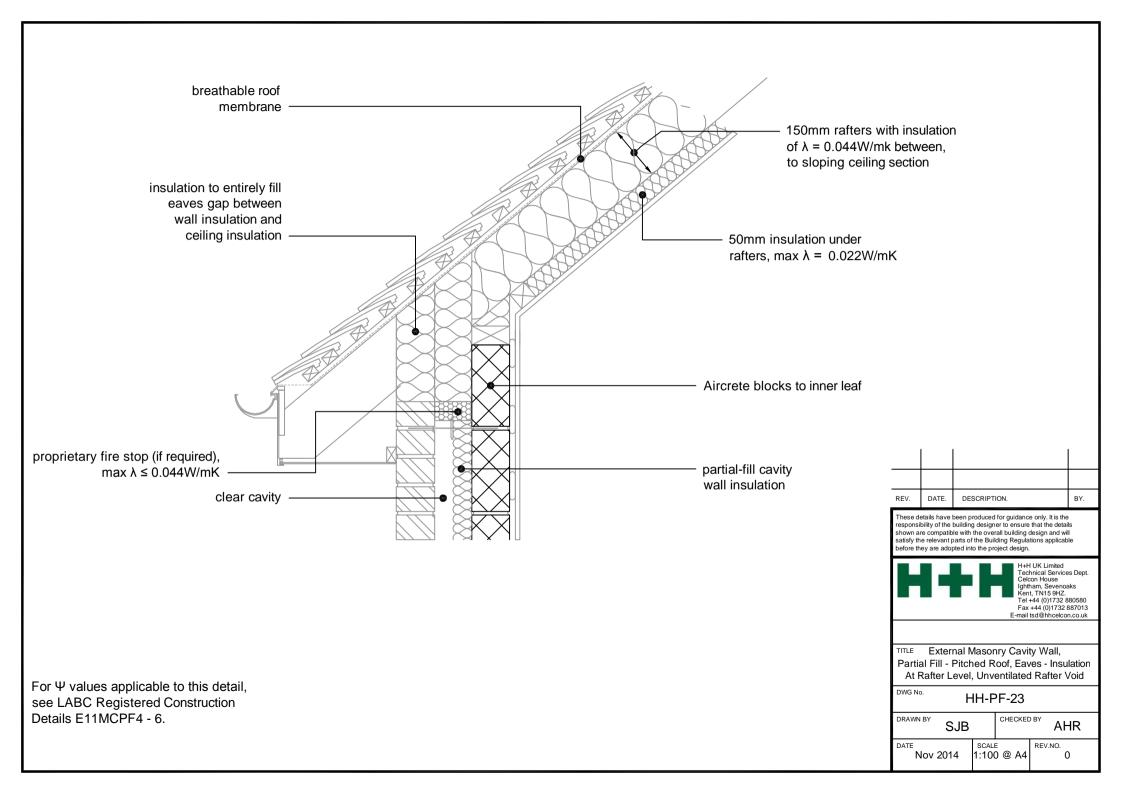


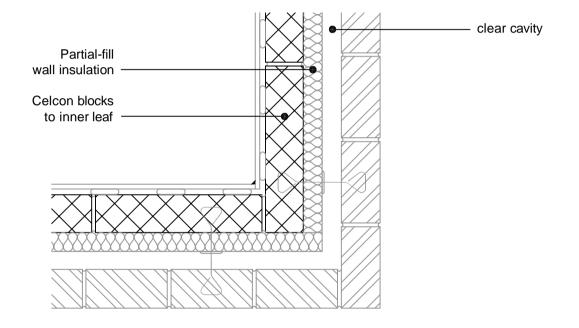
TITLE External Masonry Cavity Wall, Partial Fill - Pitched Roof, Eaves - Insulation At Rafter Level, Unventilated Rafter Void

DWG No. HH-PF-13 DRAWN BY CHECKED BY SJB **AHR** 

DATE SCALE Nov 2012

1:100 @ A4





For  $\Psi$  values applicable to this detail, see Constructive Details CD0014

LABC Registered Construction Details E16MCPF4 - 6.

Α	11/2014	LABC NOTE ADDED	SJB
REV.	DATE.	DESCRIPTION.	BY.

These details have been produced for guidance only. It is the responsibility of the building designer to ensure that the details shown are compatible with the overall building design and will satisfy the relevant parts of the Building Regulations applicable before they are adopted into the project design.



SJB

H+H UK Limited Technical Services Dept. Celcon House Ightham, Sevenoaks Kent, TN15 9HZ. Tel +44 (0)1732 887013 E-mail tsd@hhcelcon.co.uk

TITLE

External Masonry Cavity Wall, Partial Fill - Normal Corner

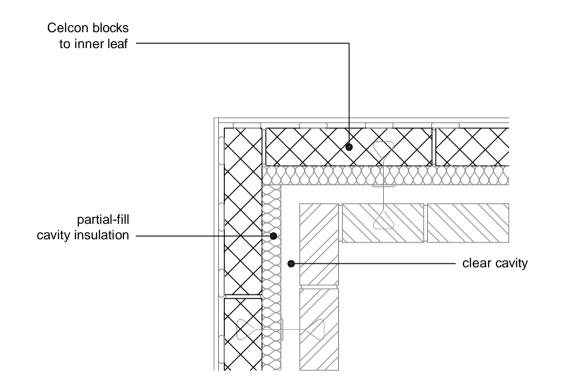
DWG No.

HH-PF-14

DRAWN BY

CHECKED BY AHR

DATE Nov 2012 SCALE 1:100 @ A4



For  $\Psi$  values applicable to this detail, see Constructive Details CD0015 or LABC Registered Construction Details E17MCPF4 - 6.

А	11/2014	LABC NOTE ADDED	SJB
REV.	DATE.	DESCRIPTION.	BY.

These details have been produced for guidance only. It is the responsibility of the building designer to ensure that the details shown are compatible with the overall building design and will satisfy the relevant parts of the Building Regulations applicable before they are adopted into the project design.



SJB

H+H UK Limited
Technical Services Dept.
Celcon House
Ightham, Sevenoaks
Kent, TN15 9Hz.
Tel +44 (0)1732 880580
Fax +44 (0)1732 887013
E-mail tsd@hhcelcon.co.uk

TITLE

External Masonry Cavity Wall, Partial Fill - Inverted Corner

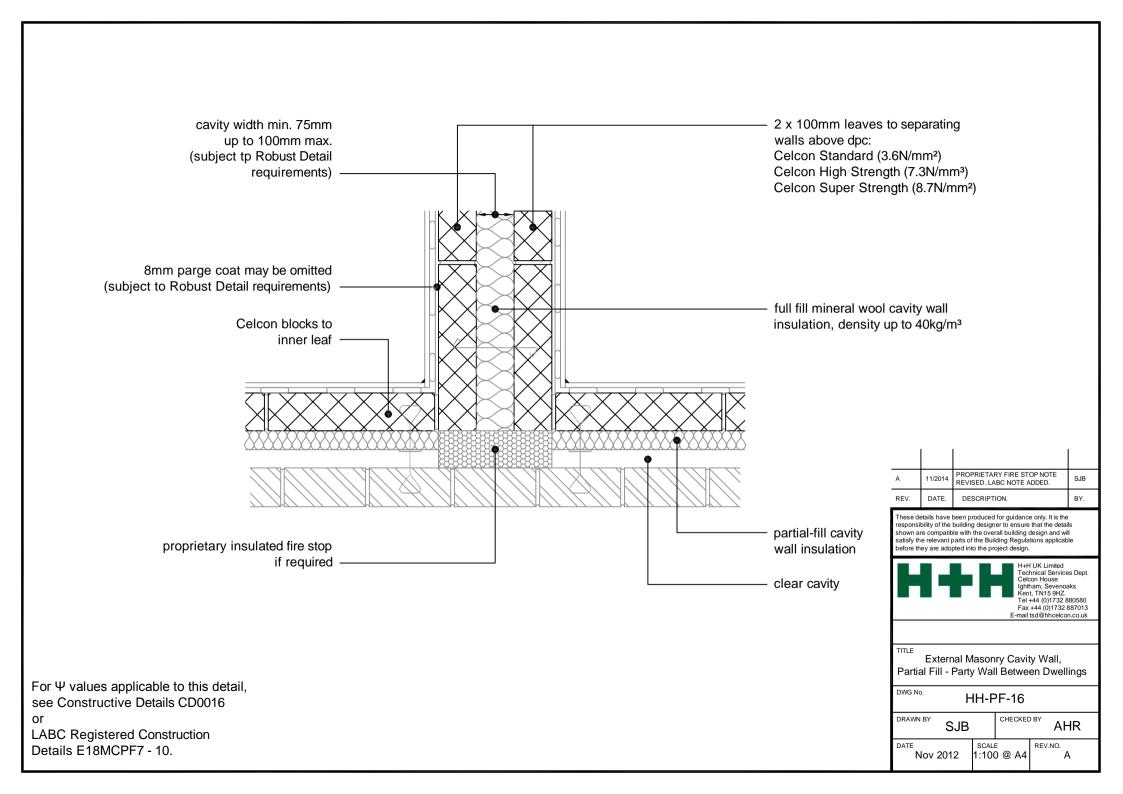
DWG No.

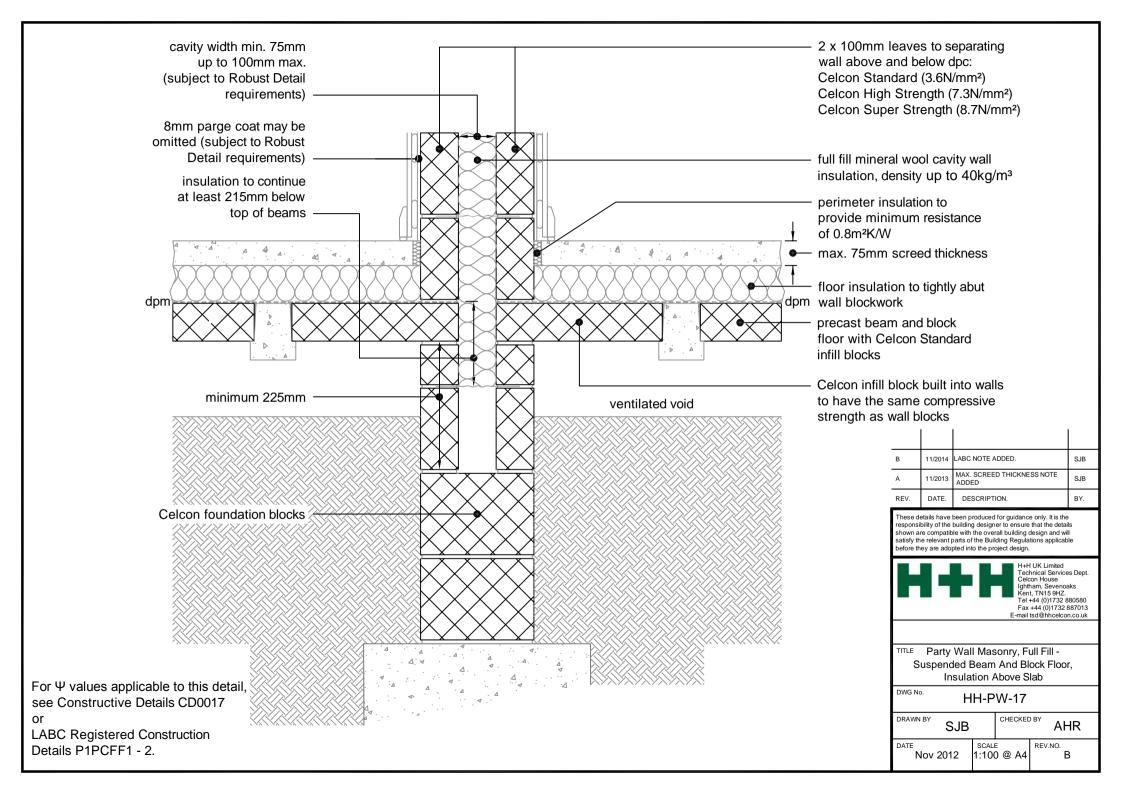
HH-PF-15

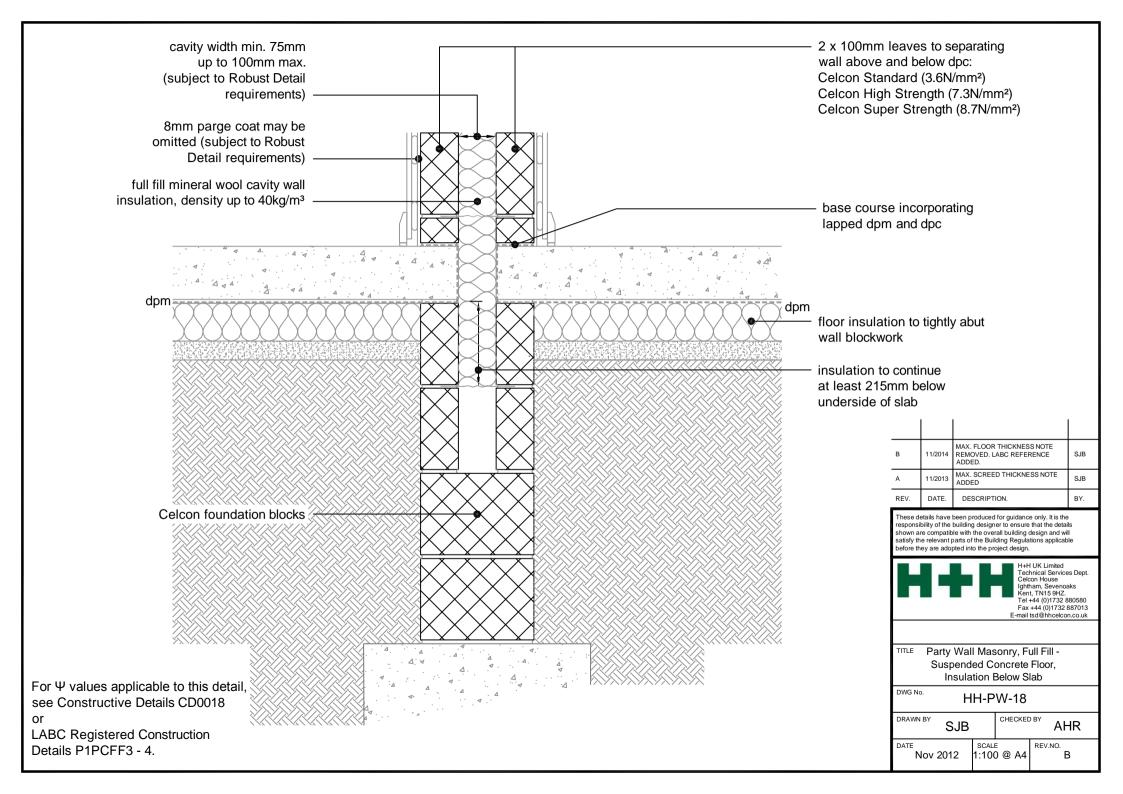
DRAWN BY

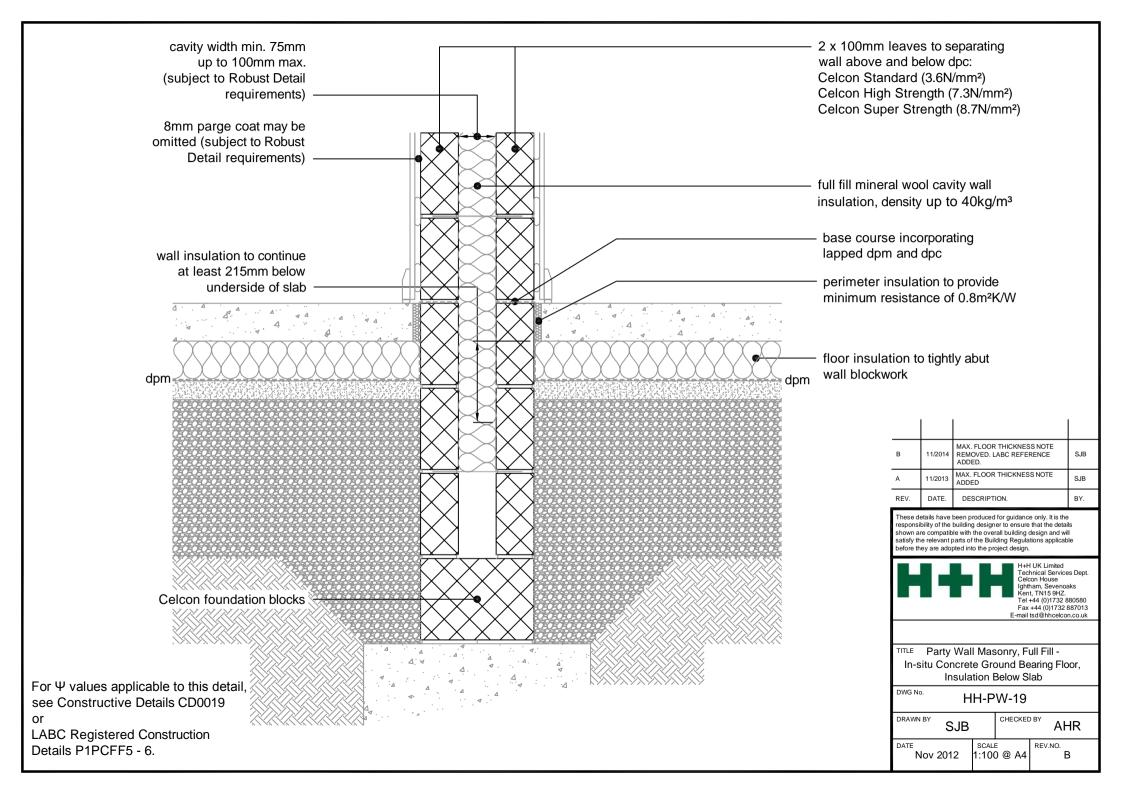
CHECKED BY AHR

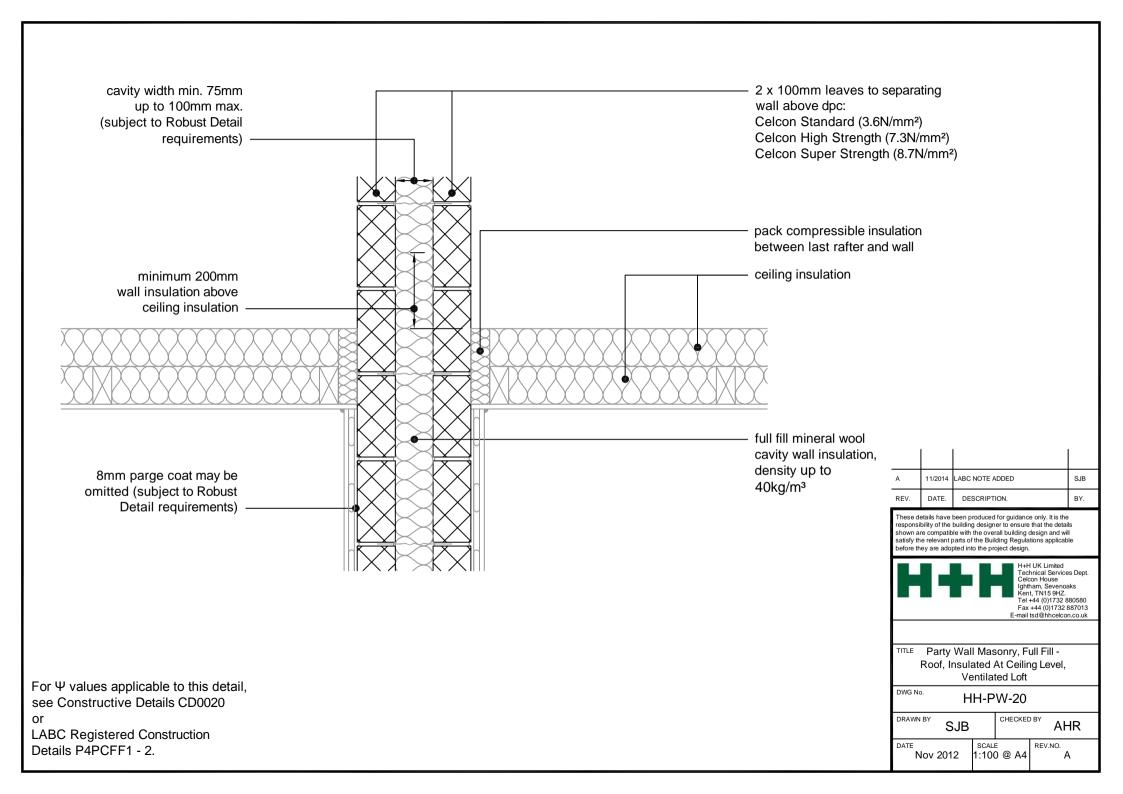
DATE Nov 2012 SCALE 1:100 @ A4

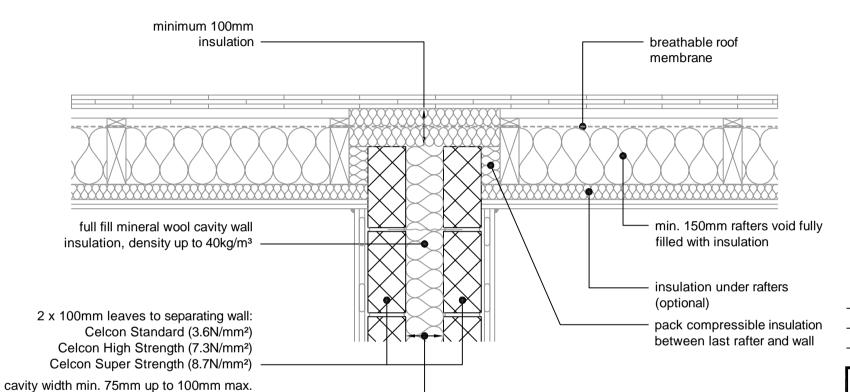












В	11/2014	LABC NOTE ADDED	SJB
А	11/2013	RAFTERS INSULATION THICKNESS NOTE ADDED	SJB
REV.	DATE.	DESCRIPTION.	BY.

These details have been produced for guidance only. It is the responsibility of the building designer to ensure that the details shown are compatible with the overall building design and will satisfy the relevant parts of the Building Regulations applicable pefore they are adopted into the project design.



H+H UK Limited Technical Services Dept. Igntnam, Sevenoaks Kent, TN15 9HZ. Tel +44 (0)1732 880580 Fax +44 (0)1732 887013 E-mail tsd@hhcelcon.co.uk

TITLE Party Wall Masonry, Full Fill -Roof, Insulated At Rafter Level. Unventilated Rafter Void

DWG No.

HH-PW-21

DRAWN BY

DATE

CHECKED BY SJB **AHR** SCALE Nov 2012 1:100 @ A4

For  $\Psi$  values applicable to this detail, see Constructive Details CD0021 LABC Registered Construction Details P5PCFF1 - 2.

(subject to Robust Detail requirements)